
FURUNO

Full-Circle Color Scanning Sonar

Model F5V-85 MARK-2



▶ User-Friendly, Programmable, Intelligent Controls

The User Program Control (up to 10 programs) provides for instant setup of the equipment according to fishing ground or target fish. Ten programs may be set up, and vertical and horizontal display settings may be programmed together or individually. In addition, 10 function keys provide one-touch display of desired menu or frequently used menu settings such as: Recording still images, recalling still images, erasing marks, activitate or deactivate the stabilization etc.



Customizable Menu

Sub Control Unit and Remote Controller (wired) optionally available

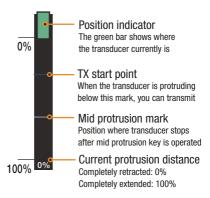


➤ Short raise/lower time of the transducer & intuitive position indicator

The greatly reduced raise/lower time of the transducer allows for quick adjustment to prevent damage to the transducer.

Travel	Time (seconds)	
800 mm	8	
1100 mm	11	

The position indicator (On the right) lets you know the position of the transducer at a glance.



FSV-85-MARK-2 also allows the use of a USB wireless mouse

Dual Display

A dual display configuration allows the user to display information on two monitors simultaneously. This is very useful for viewing information quickly on each of the two monitors and for comparing them.

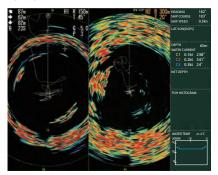


Fishing ground analysis from every pos

Horizontal modes

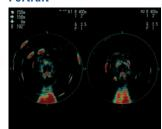
The horizontal display mode provides a 360 degree picture around the vessel. The H2 mode shows one of four kinds of horizontal display combinations: PORTRAIT, LANDSCAPE, RIGHT INSET and LEFT INSET. The range, tilt, gain and user program are set independently, for each display.

Portrait

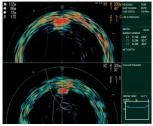


Range: 150m Range: 300m Tilt: 45° Tilt: 20° Gain: 5.0 Gain: 5.0

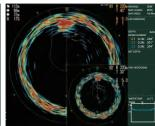
Portrait



Landscape

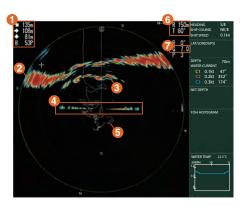


Right Inset



Slant mode

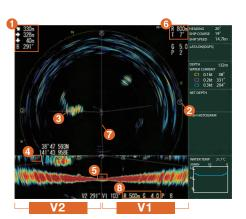
The slant mode provides a half-circle (180 degrees) picture like half-circle sonar.



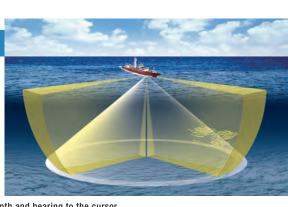
- 1 Direct distance, horizontal distance, water depth and bearing to the cursor
- 3 School of fish
- 4 Sea surface reflection
- 5 Ship's track
- 6 Range, tilt, and display mode of Slant Mode
- 7 Gain

Horizontal and Vertical Display Combinations

The world's first sonar in its class to combine two vertical sections. The sonar is capable of recording a vertical cross-section (0-90°) in any direction, either in one direction or in two directions. This allows the user to compare two schools of fish at the same time.



- 1 Direct distance, horizontal distance, water depth and bearing to the cursor
- 2 Bearing mark for vertical mode 1 (V1)
- 4 Range distance of vertical mode
- 5 Water depth under the boat
- 6 Range, tilt, and display mode of Horizontal mode
- 7 Ship's track
- 8 Range and gain of Vertical mode



sible angle

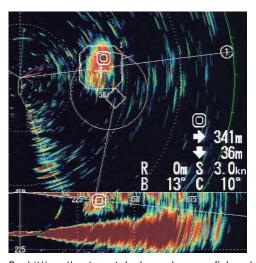
High resolution for long range detection

The combination of highly sensitive sensors and Furuno's new processing technology allows for longer range detection than ever before while maintaining high resolution targets.

▶ Target lock function for fish tracking

*requires vessel speed and heading data

Automatically track schools of fish while calculating their speed and direction. Also display the distance and depth from the vessel to the school. It is also possible to track a fixed position such as a sea current.

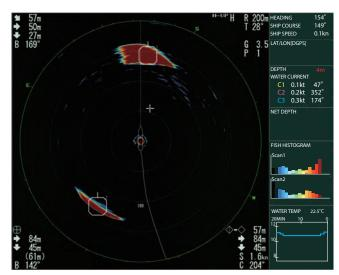


By hitting the target lock mark on a fish school echo, the distance and depth to that school of fish, as well as the direction and speed of movement are displayed numerically.

Fish concentration and histogram display to help you decide when to cast your net.

In conjunction with the target lock function, the sonar can display the relative volume of fish in the estimate mark.

This helps you to make the right decision when casting your net.



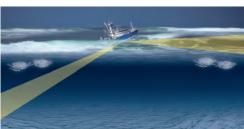
Up to two fish quantity marks can be typed on one screen, and the response of each is displayed as a histogram. This is useful for determining the amount of fish.

Auto filter for clearer images

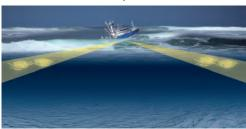
The FSV-85-MARK-2 incorporates a digital filter that regulates noise interference, providing a clear view of the display at high speed without affecting the Sonar.

Stabilization function

The stabilization function compensates for the effects of pitch and roll. This allows stable detection of sea currents and schools of fish, even in poor weather conditions.



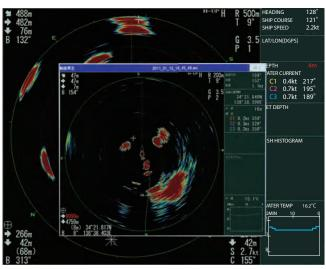
Stabilization function OFF



Stabilization function ON

Storage and playback of Sonar images

The FSV-85-MARK-2 allows you to take a screenshot and playback Sonar images.



The recording will be played on a pop-up screen.

Specifications

1. General

Scanning method: Full digital beam forming

Frequency: 80 kHz

Range: 60, 100, 150, 200, 300, 400, 500, 600, 700, 800, 900,

1000, 1100, 1200, 1400, 1600, 2000 m

Audio search: 30°; 60°, 90°; 180°, 330° (selectable)

Audio input: Audio terminal

2. Monitor Unit (Option)

Resolution: SXGA (1280×1024), UXGA (1600×1200), WUXGA (1920×1200)

Color: 32 colors (sonar picture), 6 colors (marks)

Orientation: Head-up, North-up*, Course-up* and True-motion*

(*: sensor required)

Modes: Horizontal, S-scan, Horizonal combination, S-scan combination. Vertical 1 combination. Vertical 2

combination, Echo sounder combination, Vertical 1 +

echo sounder

Features: Custom mode, Interference rejecter, Echo Average, Noise

limiter, Signal level, Auto-tilt, Automatic target tracking (target lock), Fish alarm, Over-voltage warning, Unretracted

transducer warning

3. Transceiver Unit

Transmitter: PDM half-bridge

Receiving method: Straight amplifier, full digital beam forming

H-mode beam-width: TX: 360° x 10.7° RX: 12.6° x 10.1 (-6 dB full width) V-mode beam-width: TX: 12.7° x 118.2° RX: 12.6° x 12.1 (-6 dB full width) S-mode beam-width: TX: 206.7° x 12.1° RX: 12.6° x 12.0 (-6 dB full width)

Tilt angle: -5° to 90° (downward)
Vertical search range: 0 to 90° (downward)

4. Hull Unit

Travel (mm)	Type (Less dome)	Raise/Lower time (sec)	Ship's speed allowance (at R/L operation)
800	FSV-8472-MK2	8	18 kn
1100	FSV-8482-MK2	11	15 kn

5. Interface

Number of ports

Serial 5 ports, NMEA0183 (Ver1.5/2.0/3.0/4.0/4.1) LAN 2 ports, Ethernet, 10/100/1000Base-T USB 4 ports (USB2.0: 1, USB3.0: 2)

External KP2 ports (in: 1, out: 1), current loop or voltage signal

Gyrocompass 1 port, AD-10 format

Data sentences

Input: CUR, DBS, DBT, DPT, GGA, GLL, GNS, HDG, HDM, HDT,

MDA, RMA, MTW, MWV, RMC, VBW, VDR, VHW, VTG,

VWR, VWT, ZDA

Output: TLL
Output proprietary sentence

PFEC: evt, fkv, fmg, fvc, pidat, sht, tlm, tqm,tfm

6. Power Supply

Processor Unit: 12-24 VDC: 4.0-2.0A, 48 W max

Transceiver Unit: AC100/110/115/220/230 V: 15A,1Ø, 50/60Hz

Hull Unit: 200-220VAC: 4 A, 3Ø, 50/60Hz

Rectifier(Option): PR-241, 100-230 VAC single phase, 50/60Hz

7. Environmental Condition

Ambient Temperature:

Processor Unit -15°C to +55°C

Transducer -5°C to +35°C

Control Unit, Other -15°C to +55°C

Relative humidity: 93% max (+40°C)

Protection: Control Unit IP22 (Panel), IP20 (Chassis)

Processor Unit IP22 Transducer IPX8 Transceiver, Other IPX0

Vibration: IEC60945 Ed.4

Equipment list

Standard configuration

1.Control Unit (Cable 10m) FSV-8501-MK2

2.Processor Unit FSV-8503-MK2 3.Transceiver Unit FSV-851C-MK2-80-E 4.Hull Unit FSV-8472/8482-MK2

5.Installation Materials

6.Spare Parts

Option

1.Rectifier

2.Control Unit (Cable 5m/10m) FSV-8501-MK2

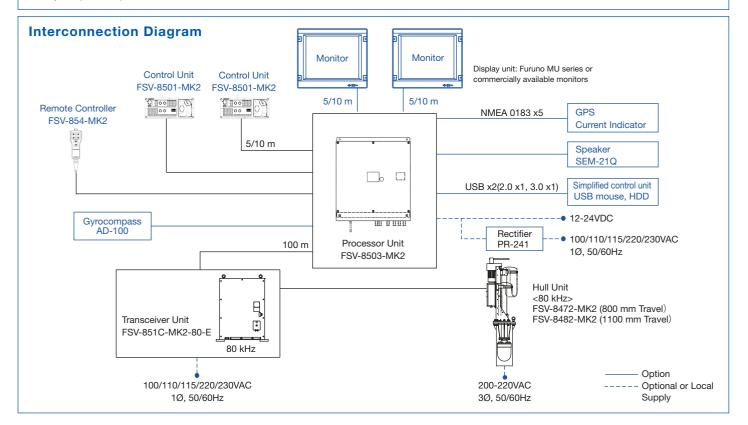
3.Remote Box/Cable (5P, 100m)

4.Installation Kit (LAN Cable 20,30,40m)

5.Retraction Tank6.Attachment Kit

7.Sub Control Unit FSV-853

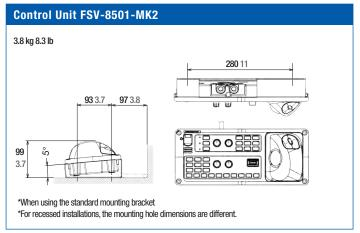
8.Remote Controller FSV-854-MK2

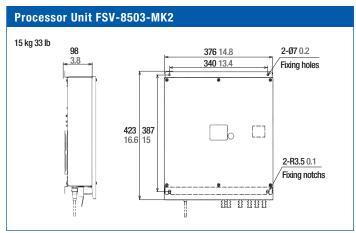


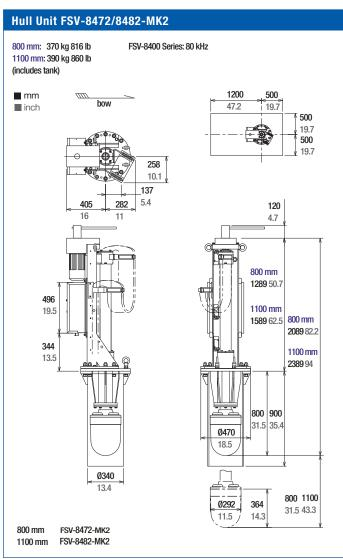


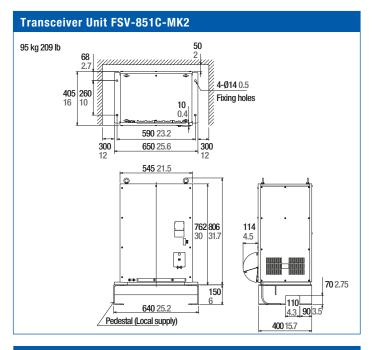
Full-Circle Color Scanning Sonar

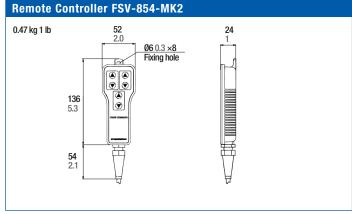
■ F5V-85 MARK-2











All brand and product names are registered trademarks, trademarks or service marks of their respective holders.

SPECIFICATIONS SUBJECT TO CHANGE WITHOUT NOTICE

FURUNO ELECTRIC CO., LTD. FURUNO U.S.A., INC. FURUNO PANAMA S.A. **FURUNO (UK) LIMITED**

FURUNO SVERIGE AB FURUNO FINLAND OY FURUNO POLSKA Sp. Z o.o. **FURUNO NORGE A/S FURUNO DEUTSCHLAND GmbH**

FURUNO DANMARK A/S

FURUNO FRANCE S.A.S. FURUNO ESPAÑA S.A. FURUNO ITALIA S.R.L. FURUNO HELLAS S.A. FURUNO (CYPRUS) LTD

FURUNO SHANGHAI CO., LTD. FURUNO CHINA CO., LTD.

FURUNO KOREA CO., LTD

FURUNO SINGAPORE

FURUNO ELECTRIC (MALAYSIA) SND. BHD.

C-2406LB